

WORKS PLANS: 2.3

Cory Decarbonisation Project

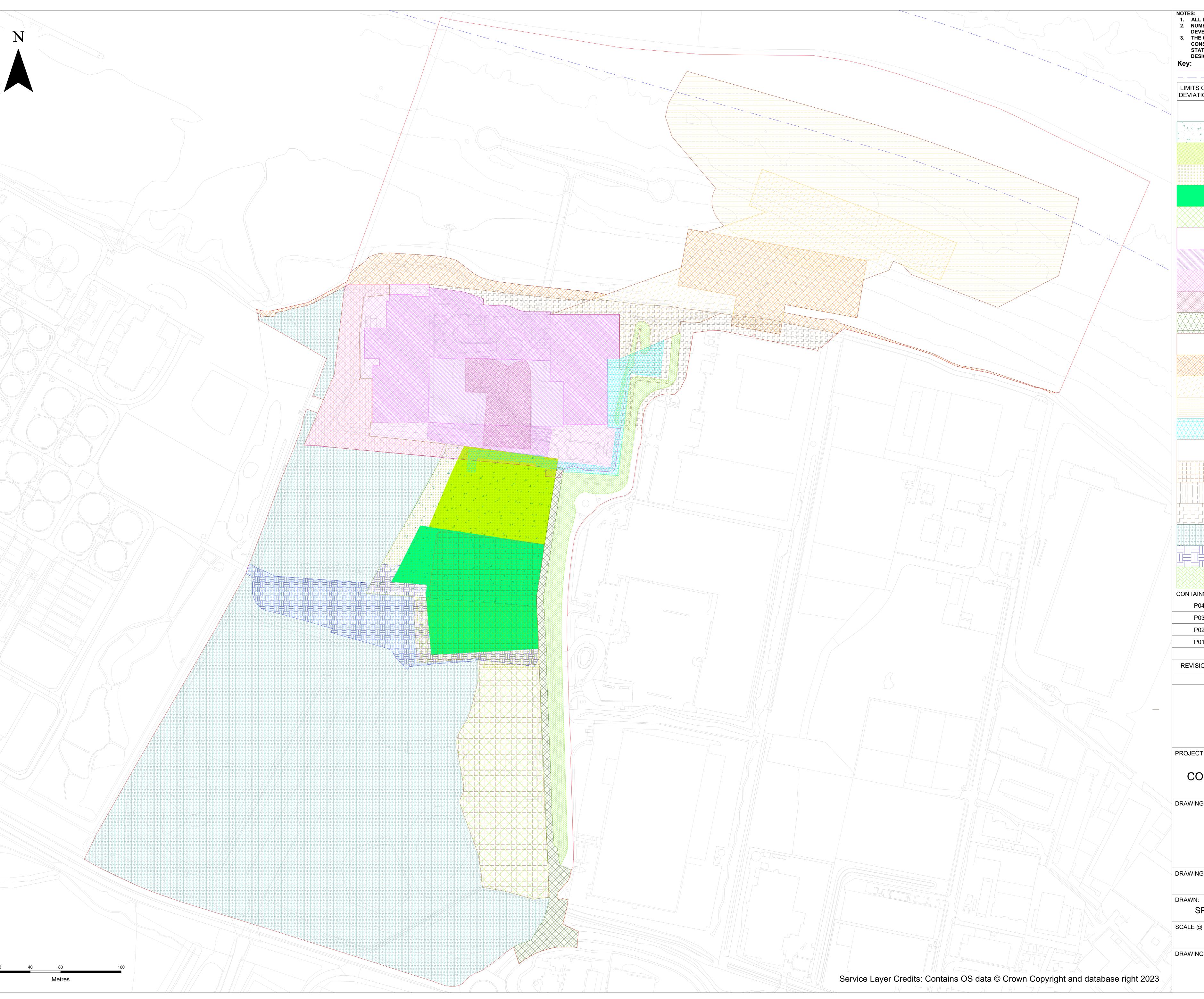
PINS Reference: EN010128

October 2024

Revision P04

QUALITY CONTROL

| Document Reference Document Owner | | 2.3 | | | |
|------------------------------------|-------------------|--------------------------------------|--------|------------|-------------------|
| | | WSP | | | |
| Revision | Date | Comments | Author | Check | Approver |
| P01 | March 2024 | Submitted with DCO Application | SP/ DT | DS/ MR/ SH | TA/ JP/ JW/ AV |
| P02 | May 2024 | S51 Response | SP/ DT | PZ | AV |
| P03 | September 2024 | For DCO Examination | SP/ DT | PZ | AV |
| P04 | October 2024 | For Change Request Application | SP/ DT | DS/ MR/ SH | TA/ JP/ JW/ AV |



NOTES:

1. ALL DIMENSIONS ARE IN METRES UNLESS STATED OTHERWISE.

2. NUMBERED WORKS ARE DESCRIBED IN SCHEDULE 1 (AUTHORISED

DEVELOPMENT) TO THE DEVELOPMENT CONSENT ORDER 3. THE WORKS PLANS SHOULD BE READ ALONGSIDE THE DEVELOPMENT CONSENT ORDER, THE PARAMETERS SET OUT IN THE ENVIRONMENTAL STATEMENT AND A SCHEDULE TO THE DCO AND THE DESIGN PRINCIPLES AND **DESIGN CODE.**

ORDER LIMITS

| — — ORDER LIMITS — — BOUNDARIES OF AUTHORISED NAVIGATIONAL CHANNEL | | | |
|---|-------------|--|--|
| LIMITS OF DEVIATION | WORK No. | AUTHORISED DEVELOPMENT | |
| | 1 | Carbon Capture Facility | |
| 4 4 4 4 | 1A | Carbon Capture Plant(s) | |
| | 1B | Absorber Column(s) and Stack | |
| | 1C | CO ₂ Processing Plant | |
| *** | 1D | Liquid CO ₂ (LCO ₂) Buffer Storage Area | |
| | 1E | Supporting Plant | |
| | 2 | Modification and Interconnection to Riverside 1 and Riverside 2 | |
| | 2A | Process Steam and Condensate Connections | |
| | 2B | Flue Gas Supply Ductwork | |
| | 2C | Electrical Connections | |
| | 3 | Utilities Connections and Site Access Works | |
| | 4 | Maritime Works | |
| | 4A | Belvedere Power Station Jetty Modifications or Removal and Improvements to England Coast Path | |
| | 4B | Jetty | |
| | 4C | Proposed Dredging | |
| | 5 | LCO ₂ Piping and Utilities Connection to the Jetty | |
| | 6 | Temporary Construction Compounds | |
| | 6A | Core Temporary Construction Compound | |
| | 6B | Western Temporary Construction Compound | |
| | 6C | Jetty Temporary Construction Compound | |
| | 7 | Mitigation and Enhancement Area | |
| | 8 | Re-Routing of Thames Water access road | |
| | 9 | Protective Works | |
| CONTAINS O | S DATA © C | ROWN COPYRIGHT [AND DATABASE RIGHT] [2023] | |

| P04 | SP | MD | PZ | 21/10/2024 | | |
|-----------|----|---------|-----------|------------|--|--|
| P03 | DT | MD | PZ | 30/08/2024 | | |
| P02 | SP | DS | TA | 16/05/2024 | | |
| P01 | SP | DS | TA | 20/03/2024 | | |
| FINAL | | | | | | |
| DEV/ICION | | CHECKED | A DDDOVED | DATE | | |



CORY DECARBONISATION PROJECT

DRAWING TITLE:

WORKS PLANS REGULATION 5(2)(j)
APPLICATION DOCUMENT REFERENCE 2.3 **KEY PLAN**

DRAWING STATUS

| FOR CHANGE REQUEST APPLICATION | | | | | |
|--------------------------------|----------|--------------|-------------|--|--|
| DRAWN: | CHECKED: | APPROVED: | AUTHORISED: | | |
| SP DS | | TA | AV | | |
| SCALE @ A0 SIZE: | | DATE: | REVISION: | | |
| 1:160 | 00 | October 2024 | P04 | | |

DRAWING NUMBER:

EN010128-01-XX-DG-PL-0002-P04





BOUNDARIES OF AUTHORISED NAVIGATIONAL CHANNEL

- 1. ALL DIMENSIONS ARE IN METERS UNLESS STATED OTHERWISE.
 2. NUMBERED WORKS ARE DESCRIBED IN SCHEDULE 1 (AUTHORISED DEVELOPMENT) TO THE DEVELOPMENT CONSENT
- 3. THE WORKS PLANS SHOULD BE READ ALONGSIDE THE DEVELOPMENT CONSENT ORDER, THE PARAMETERS SET OUT IN THE ENVIRONMENTAL STATEMENT AND A SCHEDULE TO THE DCO AND THE DESIGN PRINCIPLES AND DESIGN CODE.

| LIMITS OF DEVIATION | WORK No. | AUTHORISED DEVELOPMENT |
|---------------------------|-------------|--|
| | 1 | Carbon Capture Facility |
| | 1A | Carbon Capture Plant(s) |
| | 1B | Absorber Column(s) and Stack |
| | 1C | CO ₂ Processing Plant |
| | 1D | Liquid CO ₂ (LCO ₂) Buffer Storage Area |
| | 1E | Supporting Plant |

| CONTAINS OS DATA © CROWN COPYRIGHT [AND DATABASE RIGHT] [2023] | | | | | |
|--|-------|---------|-------|------------|--|
| P04 | SP | MD | PZ | 21/10/2024 | |
| P03 | DT | MD | PZ | 30/08/2024 | |
| P02 | SP | DS | TA | 16/05/2024 | |
| P01 | SP | DS | TA | 20/03/2024 | |
| FINAL | | | | | |
| DEV/ICION | DDAMM | CHECKED | 4 DDD | DATE | |



CORY DECARBONISATION PROJECT

WORKS PLANS REGULATIONS 5(2)(j) APPLICATION DOCUMENT REFERENCE 2.3 SHEET 1 OF 46


| FO | FOR CHANGE REQUEST APPLICATION | | | | | | |
|----|--------------------------------|-----------|-------------|--|--|--|--|
| | CHECKED: | APPROVED: | AUTHORISED: | | | | |
| | DS | TA | AV | | | | |

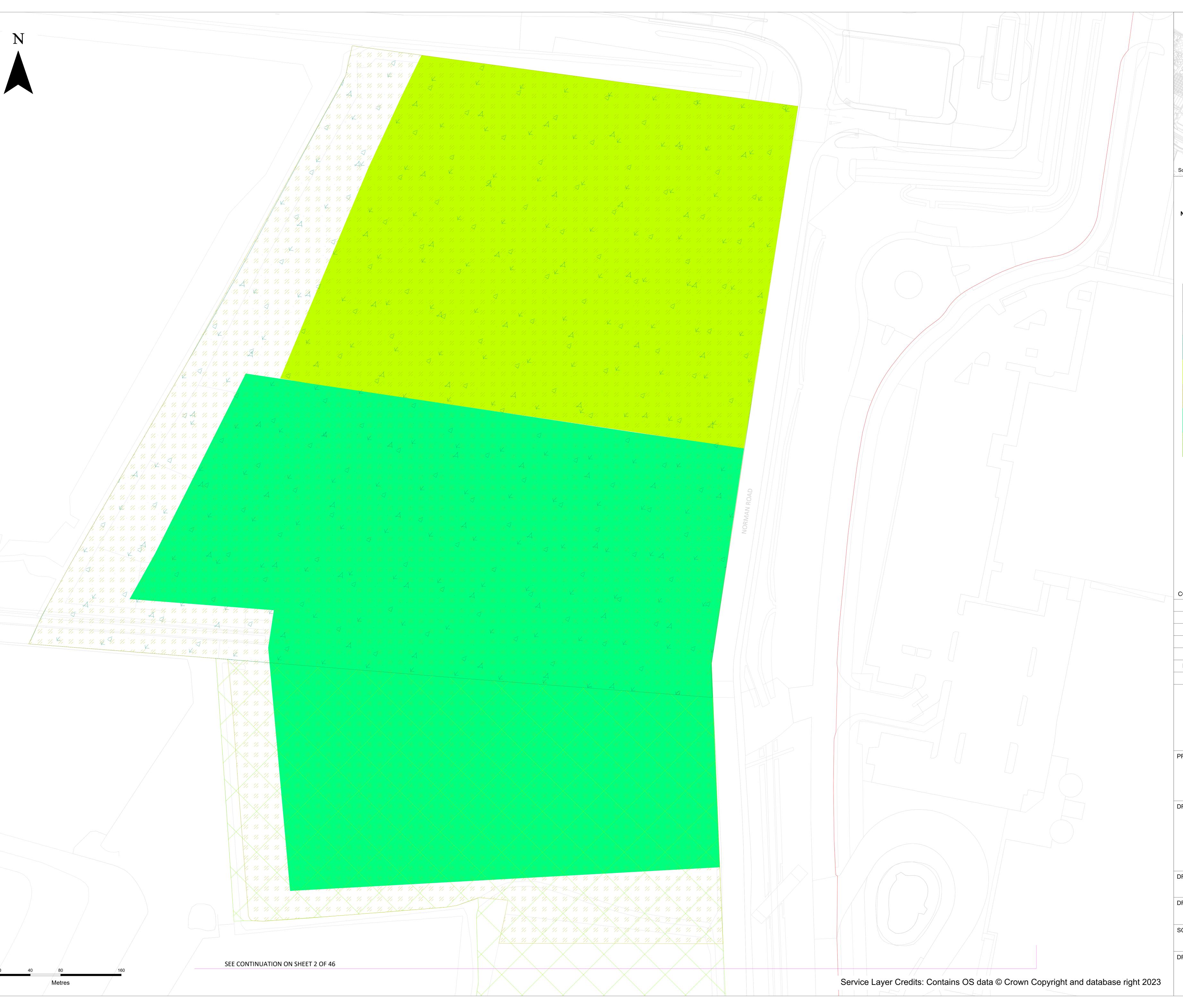
October 2024

REVISION:

1:1600

EN010128-01-XX-DG-PL-0008-P04







ORDER LIMITS

- 1. ALL DIMENSIONS ARE IN METERS UNLESS STATED OTHERWISE. 2. NUMBERED WORKS ARE DESCRIBED IN SCHEDULE 1 (AUTHORISED DEVELOPMENT) TO THE DEVELOPMENT CONSENT
- 3. THE WORKS PLANS SHOULD BE READ ALONGSIDE THE DEVELOPMENT CONSENT ORDER, THE PARAMETERS SET OUT IN THE ENVIRONMENTAL STATEMENT AND A SCHEDULE TO THE DCO AND THE DESIGN PRINCIPLES AND DESIGN CODE.

| LIMITS OF DEVIATION | WORK No. | AUTHORISED DEVELOPMENT |
|---------------------------|-------------|--|
| | 1 | Carbon Capture Facility |
| | 1A | Carbon Capture Plant(s) |
| | 1B | Absorber Column(s) and Stack |
| | 1C | CO ₂ Processing Plant |
| | 1D | Liquid CO ₂ (LCO ₂) Buffer Storage Area |
| | 1E | Supporting Plant |

CONTAINS OS DATA © CROWN COPYRIGHT [AND DATABASE RIGHT] [2023]. MD DS 20/03/2024 CHECKED APPROVED DATE REVISION





PROJECT TITLE:

CORY DECARBONISATION PROJECT

DRAWING TITLE:

WORKS PLANS REGULATIONS 5(2)(j) APPLICATION DOCUMENT REFERENCE 2.3 SHEET 3 OF 46

DRAWING STATUS

| DRAWING | 5 | IΑ | ΙU |
|---------|---|----|----|
| | | | F |

| DRAWN: | CHECKED: | APPROVED: | AUTHORISE | |
|----------------|----------|--------------|-----------|--|
| SP | DS | TA | AV | |
| SCALE @ A0 SIZ | ZE: | DATE: | REVISION: | |
| 1:: | 2500 | October 2024 | P04 | |

EN010128-01-XX-DG-PL-0008-P04





- 1. ALL DIMENSIONS ARE IN METERS UNLESS STATED OTHERWISE. 2. NUMBERED WORKS ARE DESCRIBED IN SCHEDULE 1
- (AUTHORISED DEVELOPMENT) TO THE DEVELOPMENT CONSENT
- 3. THE WORKS PLANS SHOULD BE READ ALONGSIDE THE DEVELOPMENT CONSENT ORDER, THE PARAMETERS SET OUT IN THE ENVIRONMENTAL STATEMENT AND A SCHEDULE TO THE DCO AND THE DESIGN PRINCIPLES AND DESIGN CODE.

| LIMITS OF DEVIATION | WORK No. | AUTHORISED DEVELOPMENT |
|---------------------------|-------------|---------------------------|
| | 1A | Carbon Capture Plant(s) |

20/03/2024

| REVISION | DRAWN | CHECKED | APPROVED | DATE |
|----------|-------|-------------|----------|------|
| | | DESCRIPTION | | |



CORY DECARBONISATION PROJECT

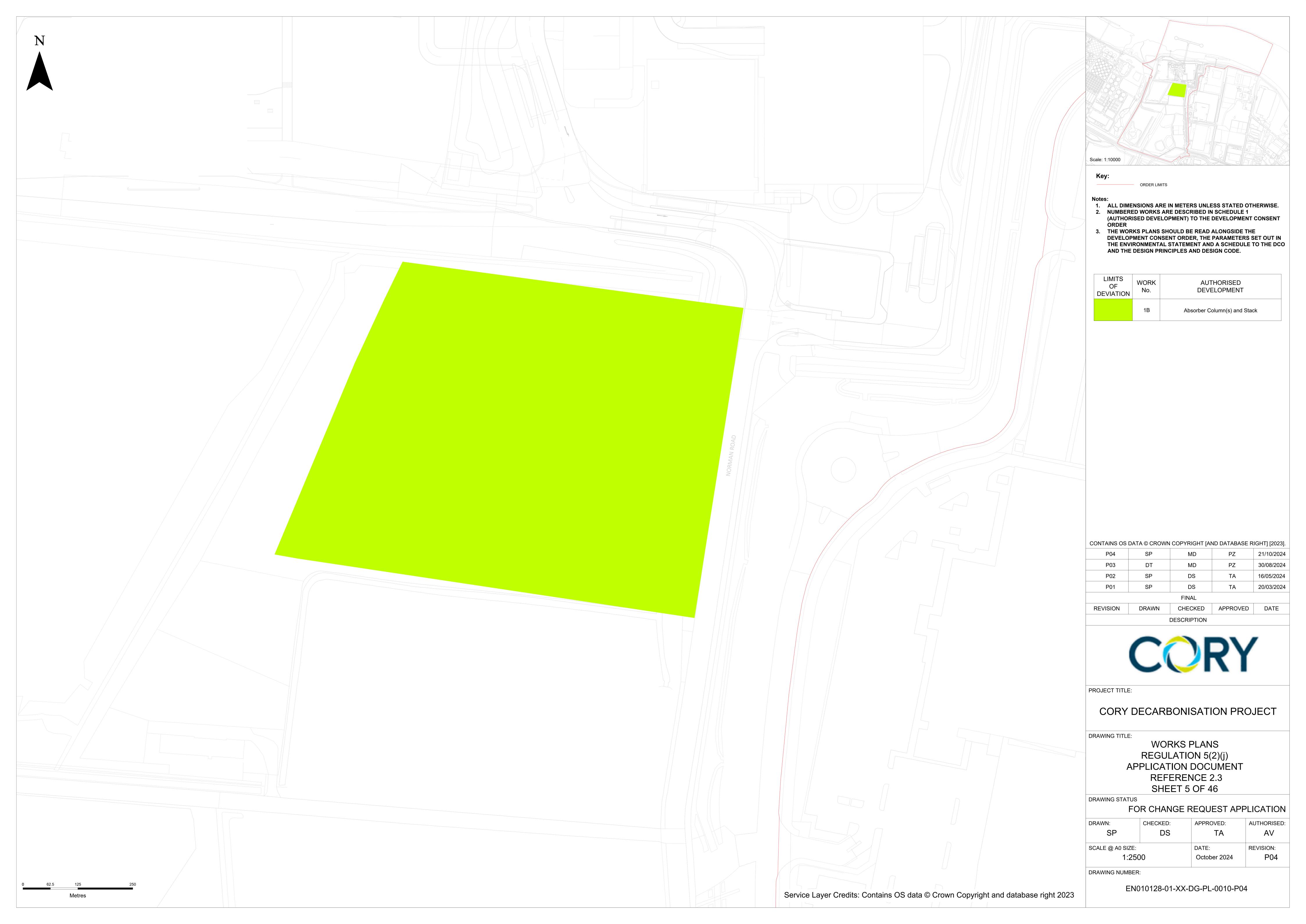
WORKS PLANS REGULATION 5(2)(j) APPLICATION DOCUMENT REFERENCE 2.3 SHEET 4 OF 46

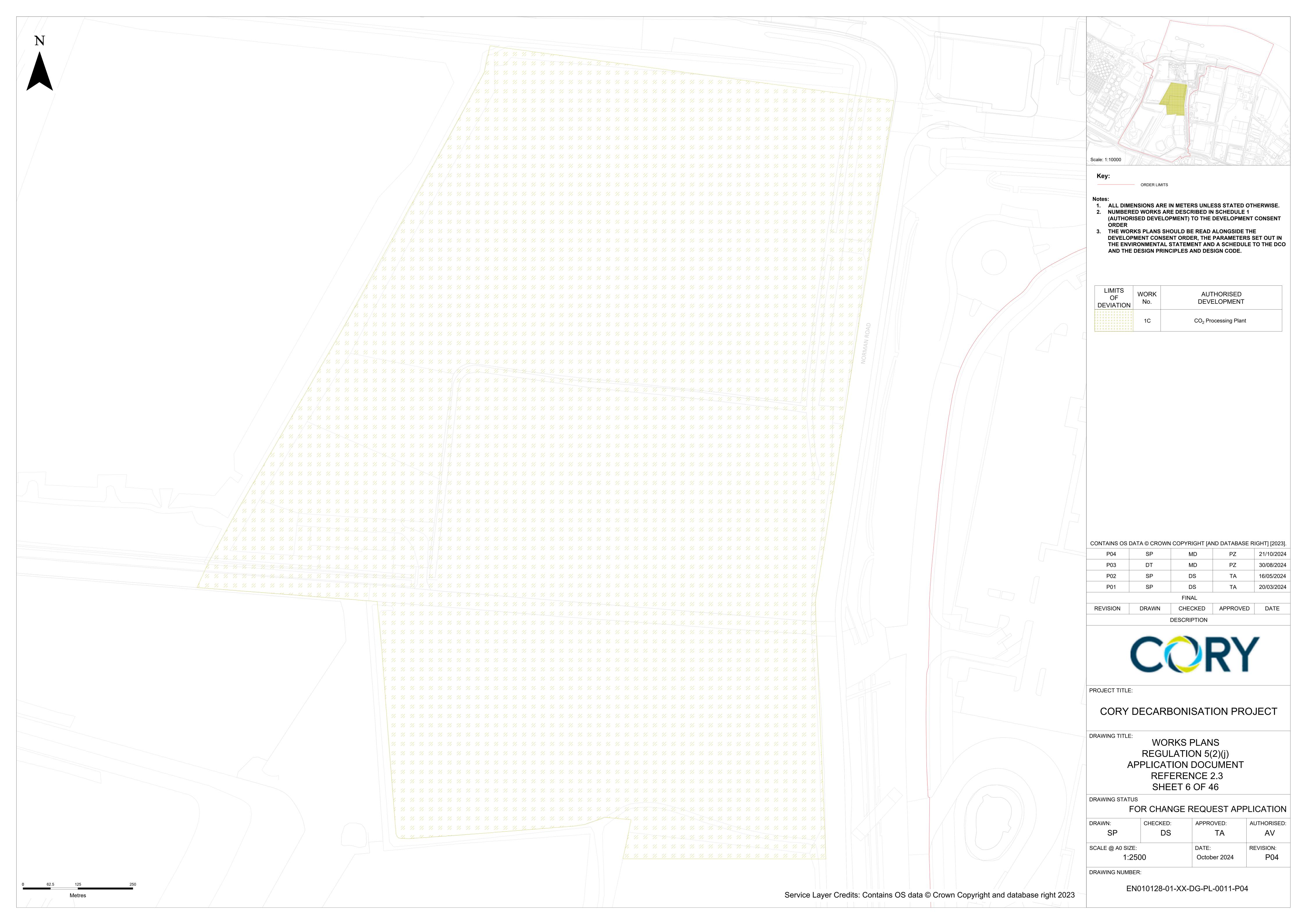
DRAWING STATUS

FOR CHANGE REQUEST APPLICATION

| DRAWN: | CHECKED: | APPROVED: | AUTHORISED: |
|------------------|----------|--------------|-------------|
| SP | DS | TA | AV |
| SCALE @ A0 SIZE: | | DATE: | REVISION: |
| 1:250 | 00 | October 2024 | P04 |
| | | | |

EN010128-01-XX-DG-PL-0009-P04

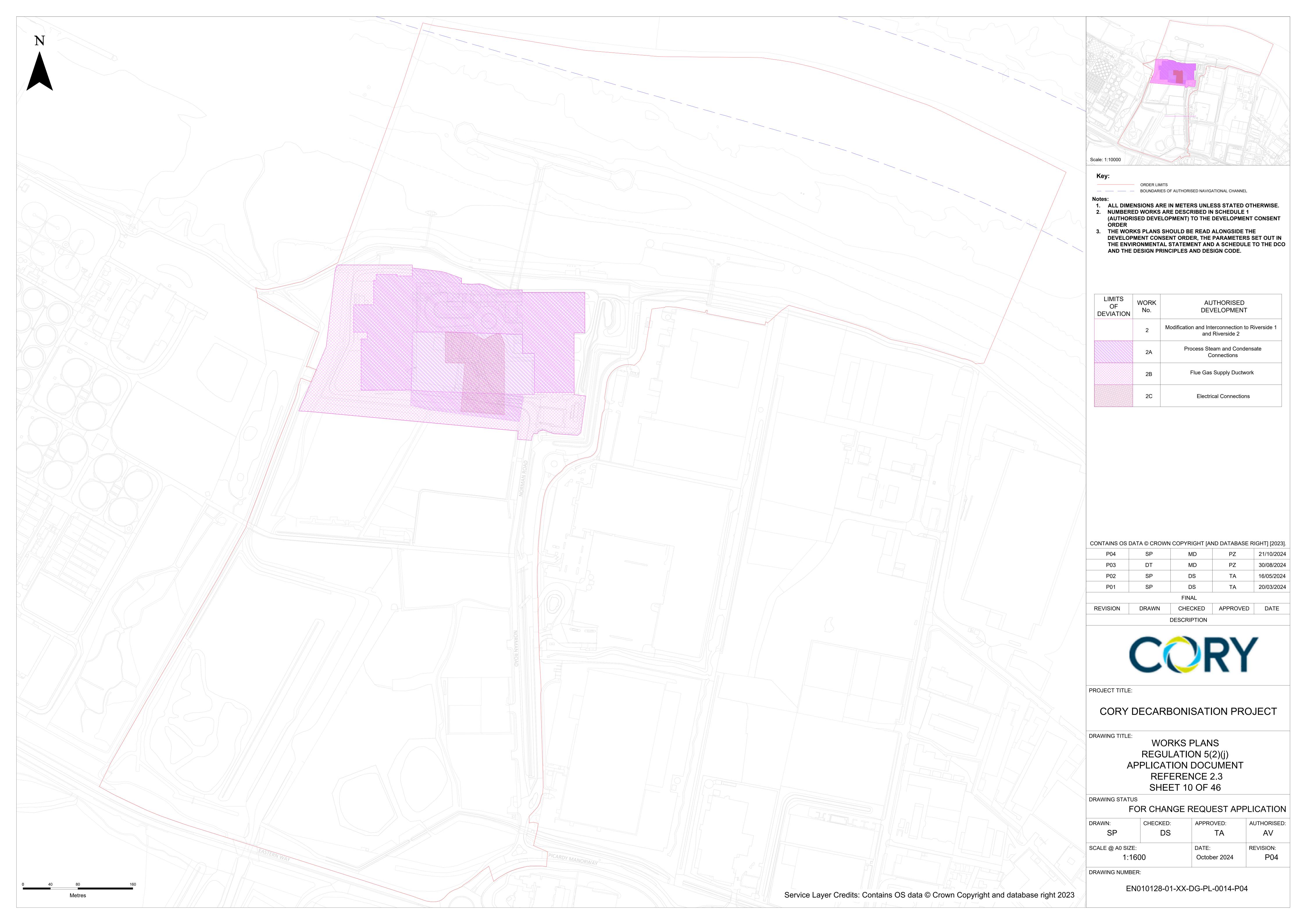


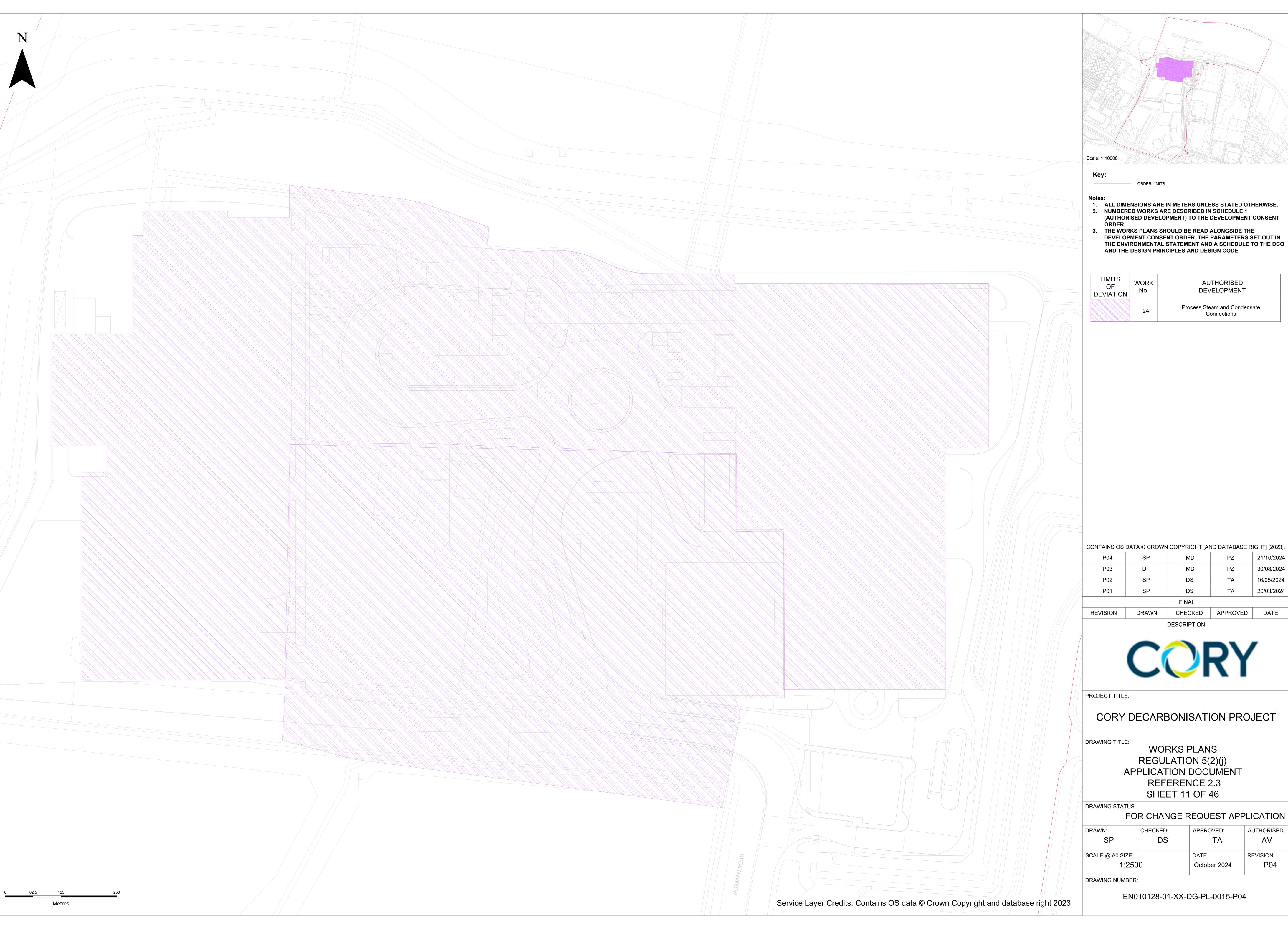


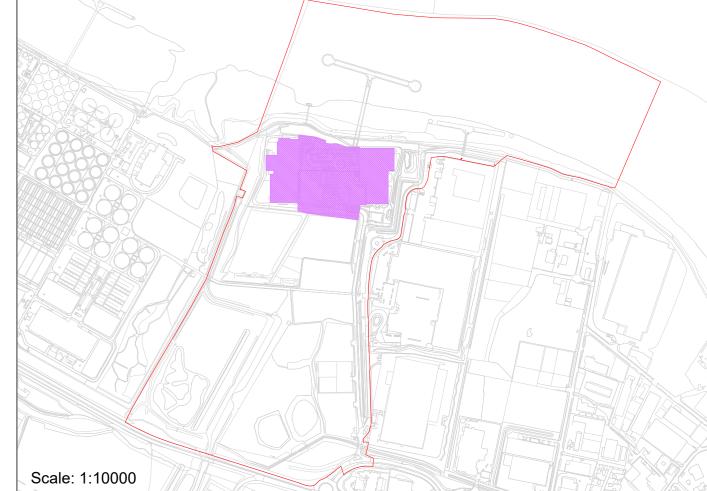












- 2. NUMBERED WORKS ARE DESCRIBED IN SCHEDULE 1 (AUTHORISED DEVELOPMENT) TO THE DEVELOPMENT CONSENT
- 3. THE WORKS PLANS SHOULD BE READ ALONGSIDE THE DEVELOPMENT CONSENT ORDER, THE PARAMETERS SET OUT IN THE ENVIRONMENTAL STATEMENT AND A SCHEDULE TO THE DCO

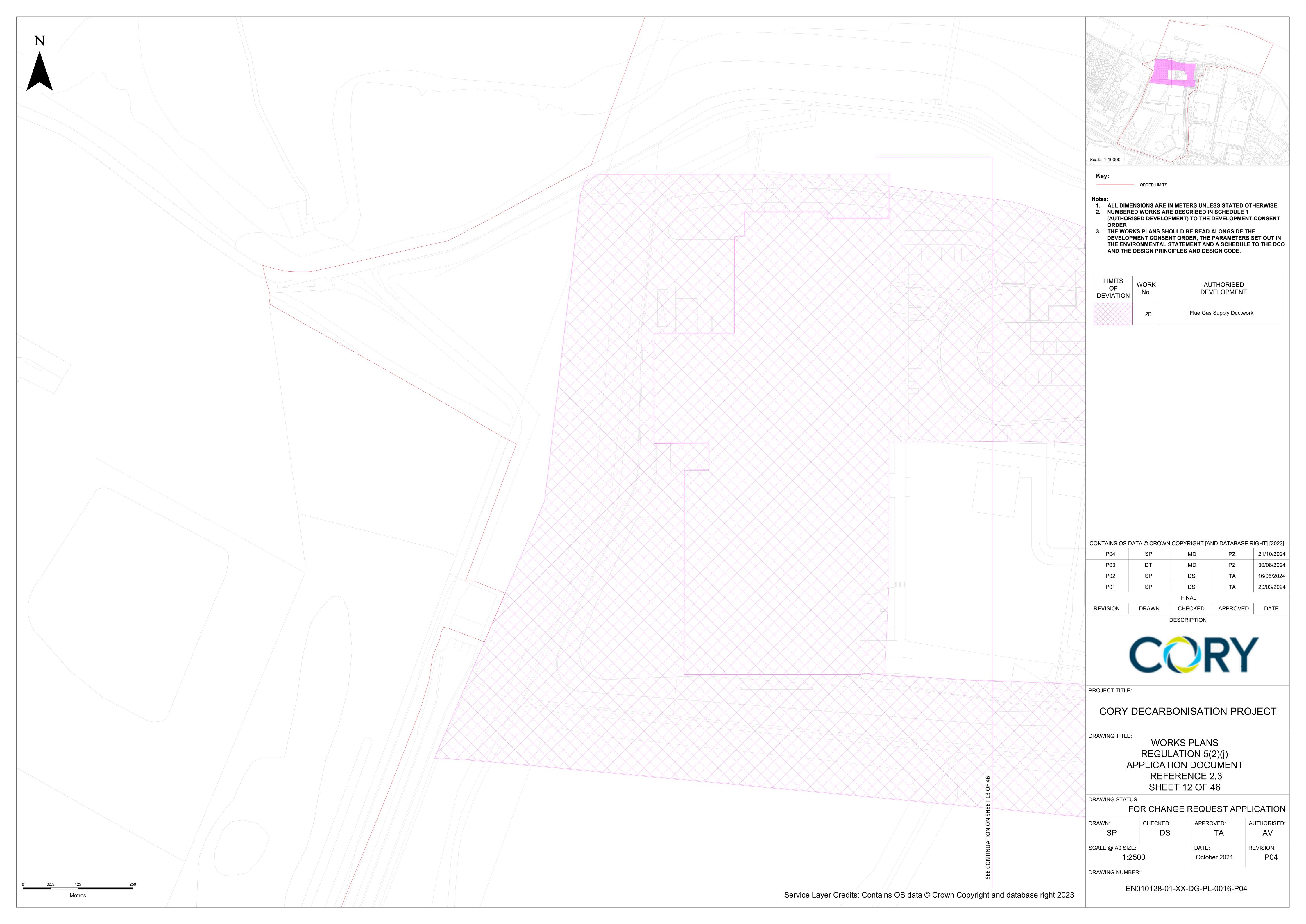
| OF | WORK | AUTHORISED |
|-----------|------|-------------|
| DEVIATION | No. | DEVELOPMENT |
| | 2A | |

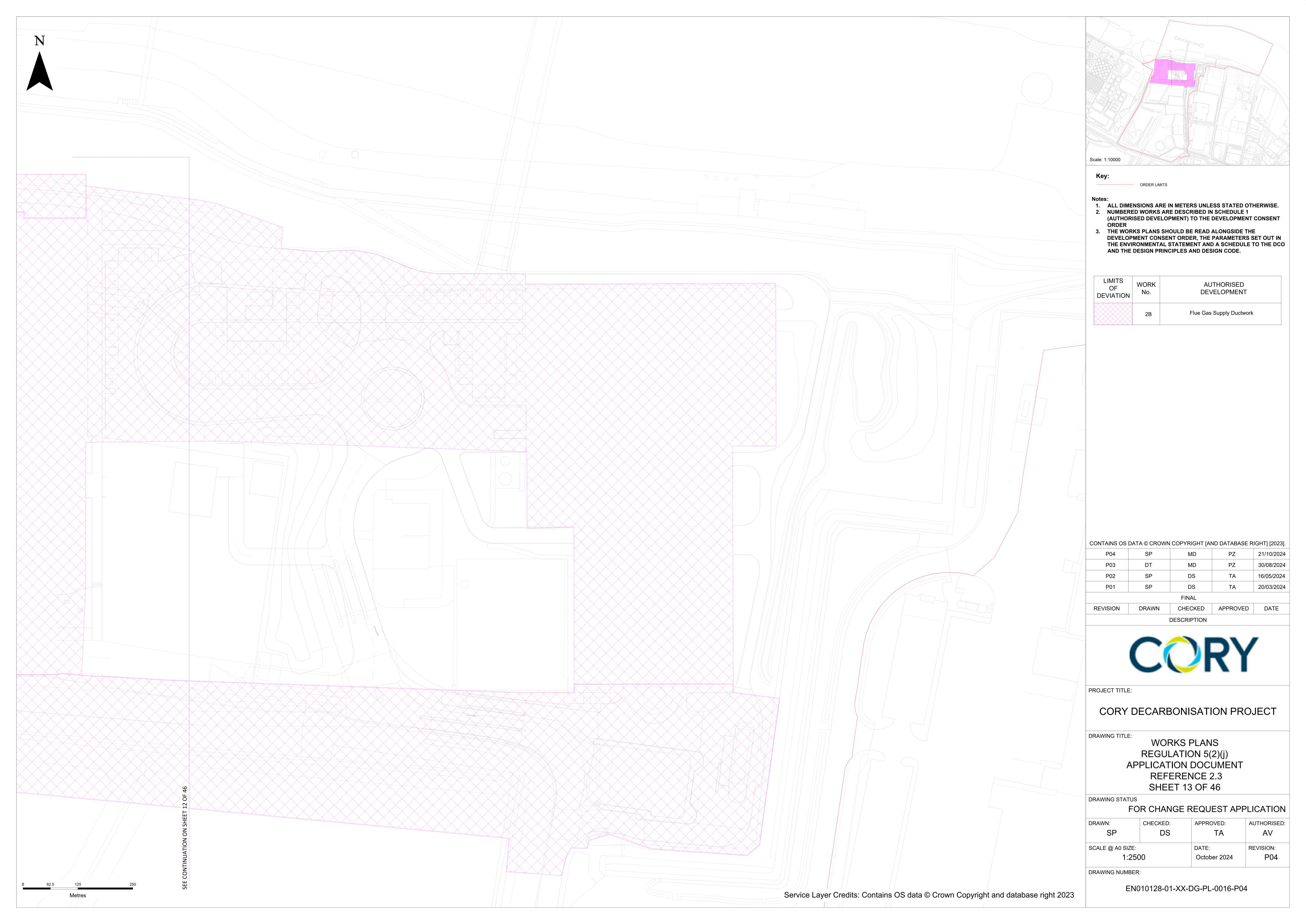


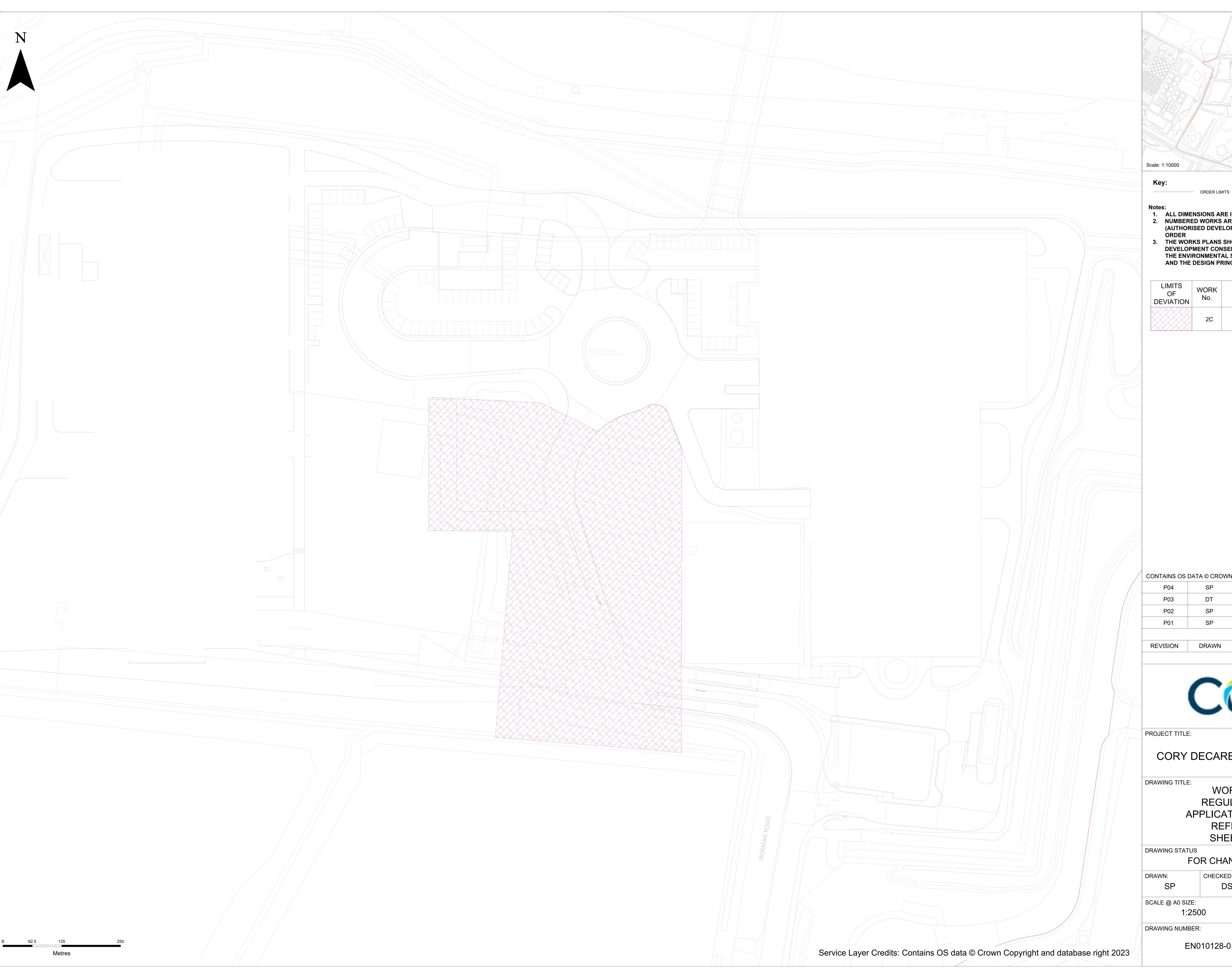
CORY DECARBONISATION PROJECT

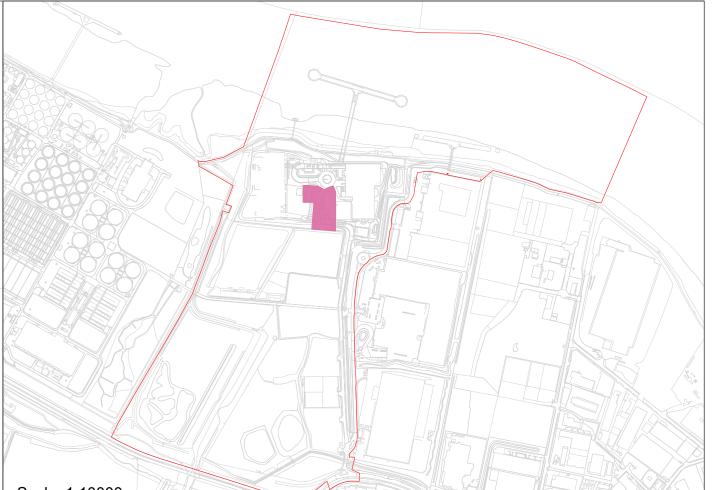
REGULATION 5(2)(j) APPLICATION DOCUMENT

| 1 OIT OIL WOLLTE QUEUT / WIT EIG/THOIT | | | | | | |
|--|----------|-----------|-------------|--|--|--|
| | CHECKED: | APPROVED: | AUTHORISED: | | | |
| SP | DS | TA | AV | | | |
| D A0 SIZE: | | DATE: | REVISION: | | | |









- ALL DIMENSIONS ARE IN METERS UNLESS STATED OTHERWISE.
 NUMBERED WORKS ARE DESCRIBED IN SCHEDULE 1
 (AUTHORISED DEVELOPMENT) TO THE DEVELOPMENT CONSENT ORDER
- 3. THE WORKS PLANS SHOULD BE READ ALONGSIDE THE DEVELOPMENT CONSENT ORDER, THE PARAMETERS SET OUT IN THE ENVIRONMENTAL STATEMENT AND A SCHEDULE TO THE DCO AND THE DESIGN PRINCIPLES AND DESIGN CODE.

| OF | WORK | AUTHORISED |
|-----------|------|-------------|
| DEVIATION | No. | DEVELOPMENT |
| | 2C | |

 CONTAINS OS DATA © CROWN COPYRIGHT [AND DATABASE RIGHT] [2023].

 P04
 SP
 MD
 PZ
 21/10/2024

 P03
 DT
 MD
 PZ
 30/08/2024

 P02
 SP
 DS
 TA
 16/05/2024

 P01
 SP
 DS
 TA
 20/03/2024

 FINAL



DESCRIPTION

CORY DECARBONISATION PROJECT

WORKS PLANS
REGULATION 5(2)(j)
APPLICATION DOCUMENT
REFERENCE 2.3
SHEET 14 OF 46

| FOR CHANGE REQUEST APPLICATION | | | | | | |
|--------------------------------|----------------|-----------------|-------------|--|--|--|
| SP | CHECKED: DS | APPROVED: TA | AUTHORISED: | | | |
| 0 A0 SIZE: | | DATE: | REVISION: | | | |

October 2024

EN010128-01-XX-DG-PL-0017-P04



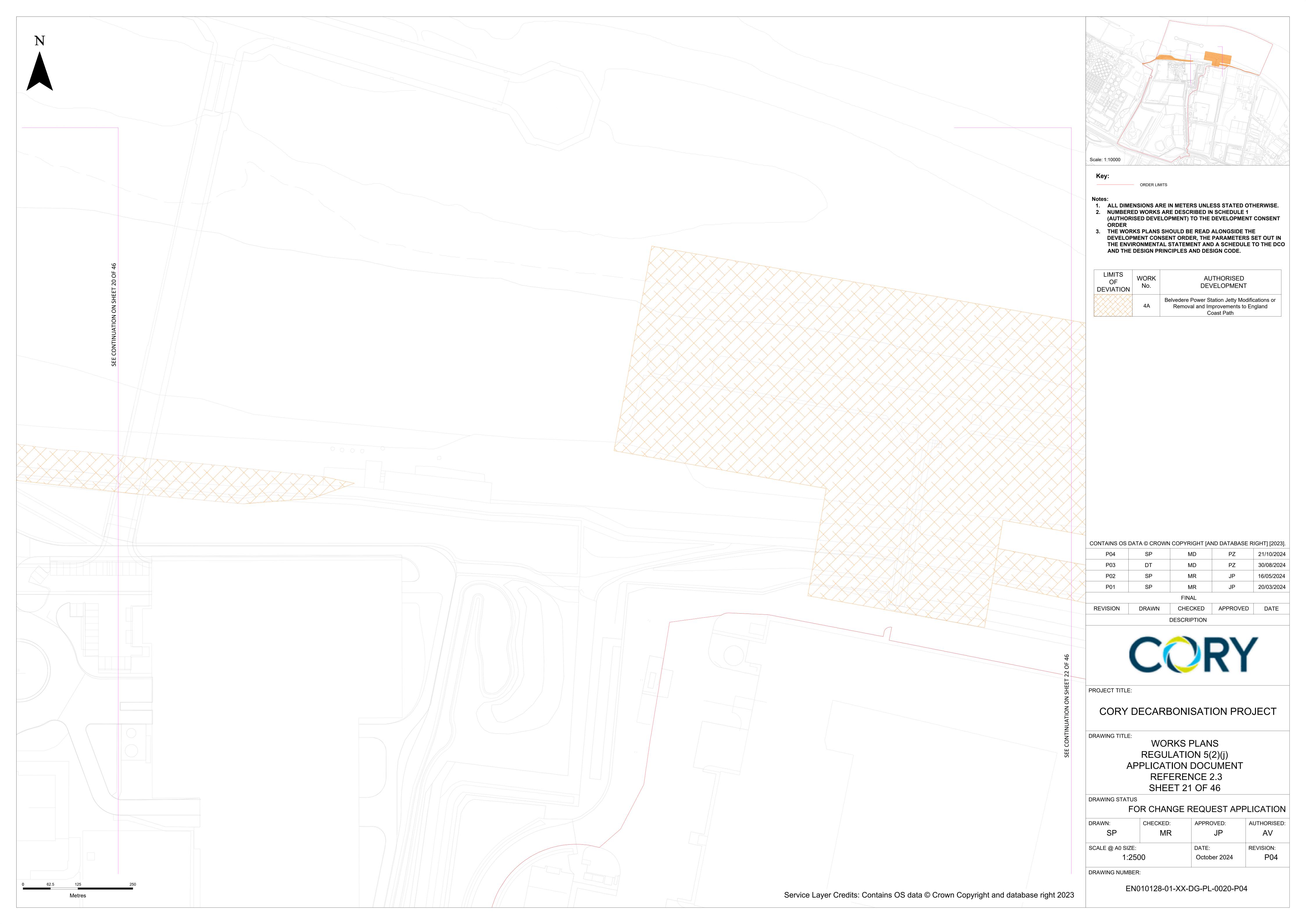


















ORDER LIMITS

- 1. ALL DIMENSIONS ARE IN METERS UNLESS STATED OTHERWISE. 2. NUMBERED WORKS ARE DESCRIBED IN SCHEDULE 1 (AUTHORISED DEVELOPMENT) TO THE DEVELOPMENT CONSENT
- 3. THE WORKS PLANS SHOULD BE READ ALONGSIDE THE DEVELOPMENT CONSENT ORDER, THE PARAMETERS SET OUT IN THE ENVIRONMENTAL STATEMENT AND A SCHEDULE TO THE DCO AND THE DESIGN PRINCIPLES AND DESIGN CODE.

| LIMITS OF DEVIATION | WORK No. | AUTHORISED DEVELOPMENT |
|---------------------------|-------------|---------------------------|
| | 4B | Jetty |

CONTAINS OS DATA © CROWN COPYRIGHT [AND DATABASE RIGHT] [2023].



DESCRIPTION

CORY DECARBONISATION PROJECT

WORKS PLANS REGULATION 5(2)(j)
APPLICATION DOCUMENT REFERENCE 2.3 SHEET 23 OF 46


DRAWING STATUS

| FOR CHANGE REQUEST APPLICATION | | | | | | |
|--------------------------------|------|-----------|-------------|--|--|--|
| CHEC | KED: | APPROVED: | AUTHORISED: | | | |
| | MR | JP | AV | | | |

REVISION: 1:2500 October 2024

DRAWING NUMBER:

EN010128-01-XX-DG-PL-0021-P04







ORDER LIMITS BOUNDARIES OF AUTHORISED NAVIGATIONAL CHANNEL

- 1. ALL DIMENSIONS ARE IN METERS UNLESS STATED OTHERWISE. 2. NUMBERED WORKS ARE DESCRIBED IN SCHEDULE 1 (AUTHORISED DEVELOPMENT) TO THE DEVELOPMENT CONSENT
- 3. THE WORKS PLANS SHOULD BE READ ALONGSIDE THE DEVELOPMENT CONSENT ORDER, THE PARAMETERS SET OUT IN THE ENVIRONMENTAL STATEMENT AND A SCHEDULE TO THE DCO AND THE DESIGN PRINCIPLES AND DESIGN CODE.

| LIMITS OF DEVIATION | WORK No. | AUTHORISED DEVELOPMENT |
|---------------------------|-------------|---------------------------|
| | 4C | Proposed Dredging |

CONTAINS OS DATA © CROWN COPYRIGHT [AND DATABASE RIGHT] [2023]



DESCRIPTION

CORY DECARBONISATION PROJECT

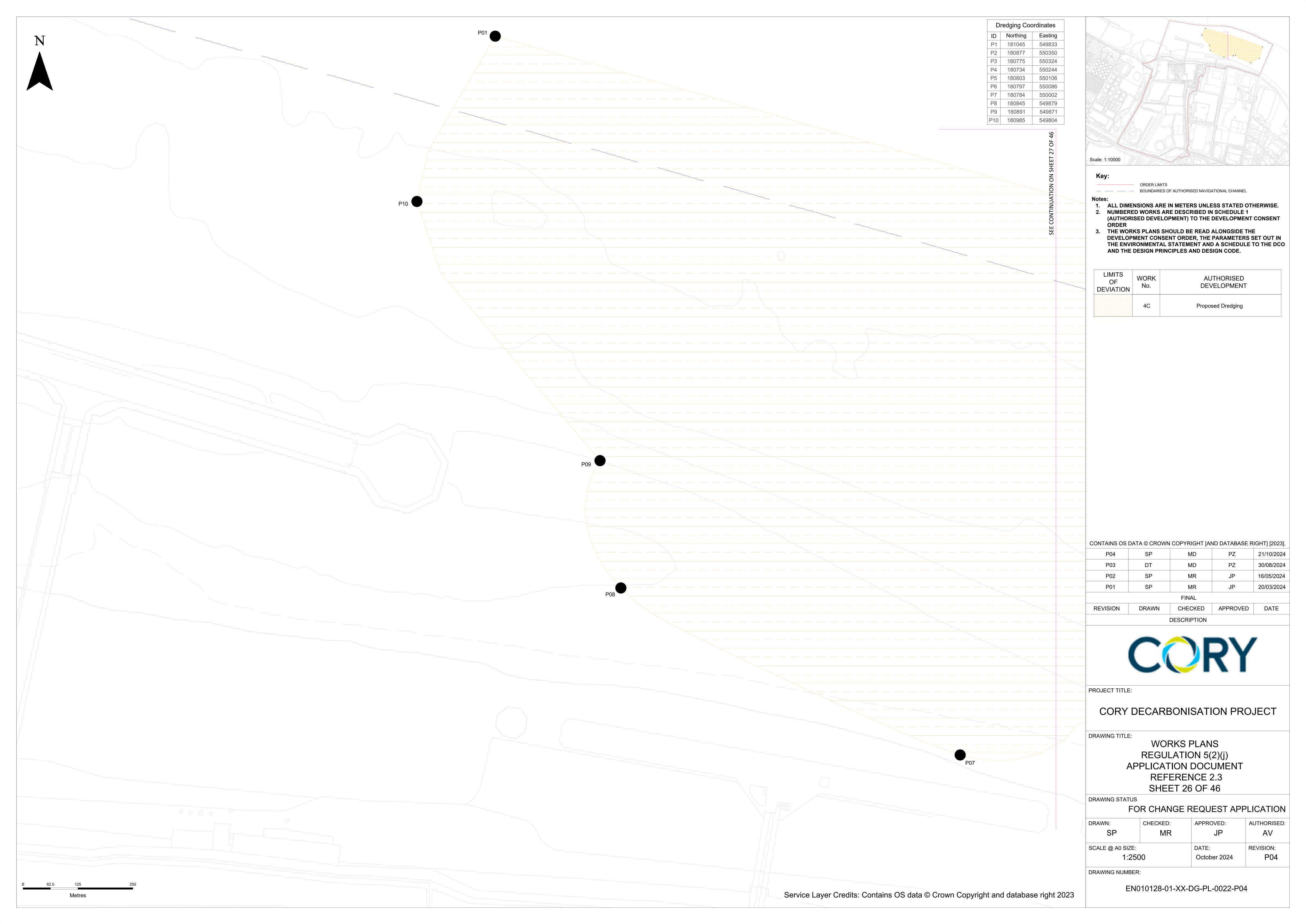
WORKS PLANS REGULATION 5(2)(j)
APPLICATION DOCUMENT REFERENCE 2.3 SHEET 25 OF 46

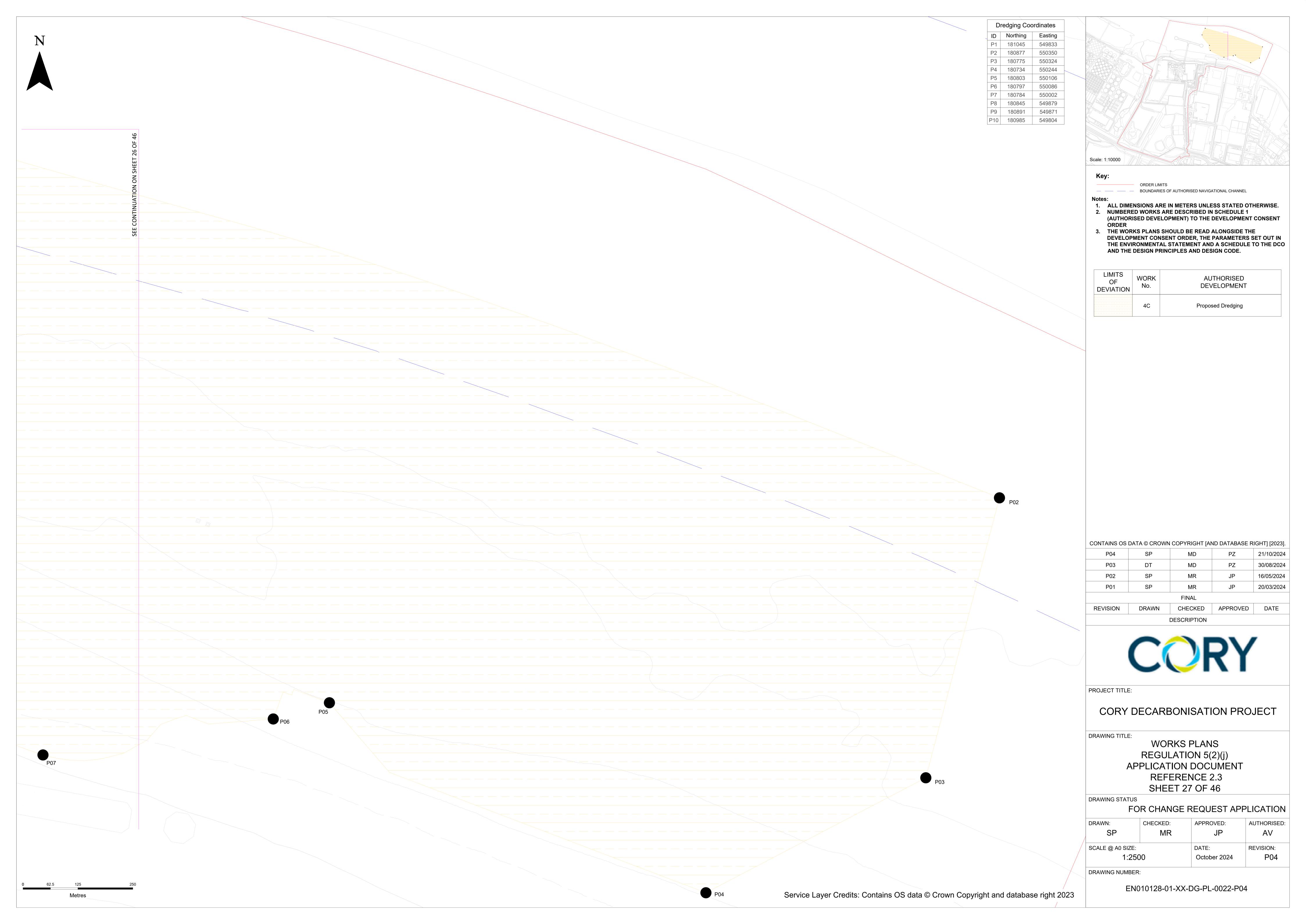
DRAWING STATUS

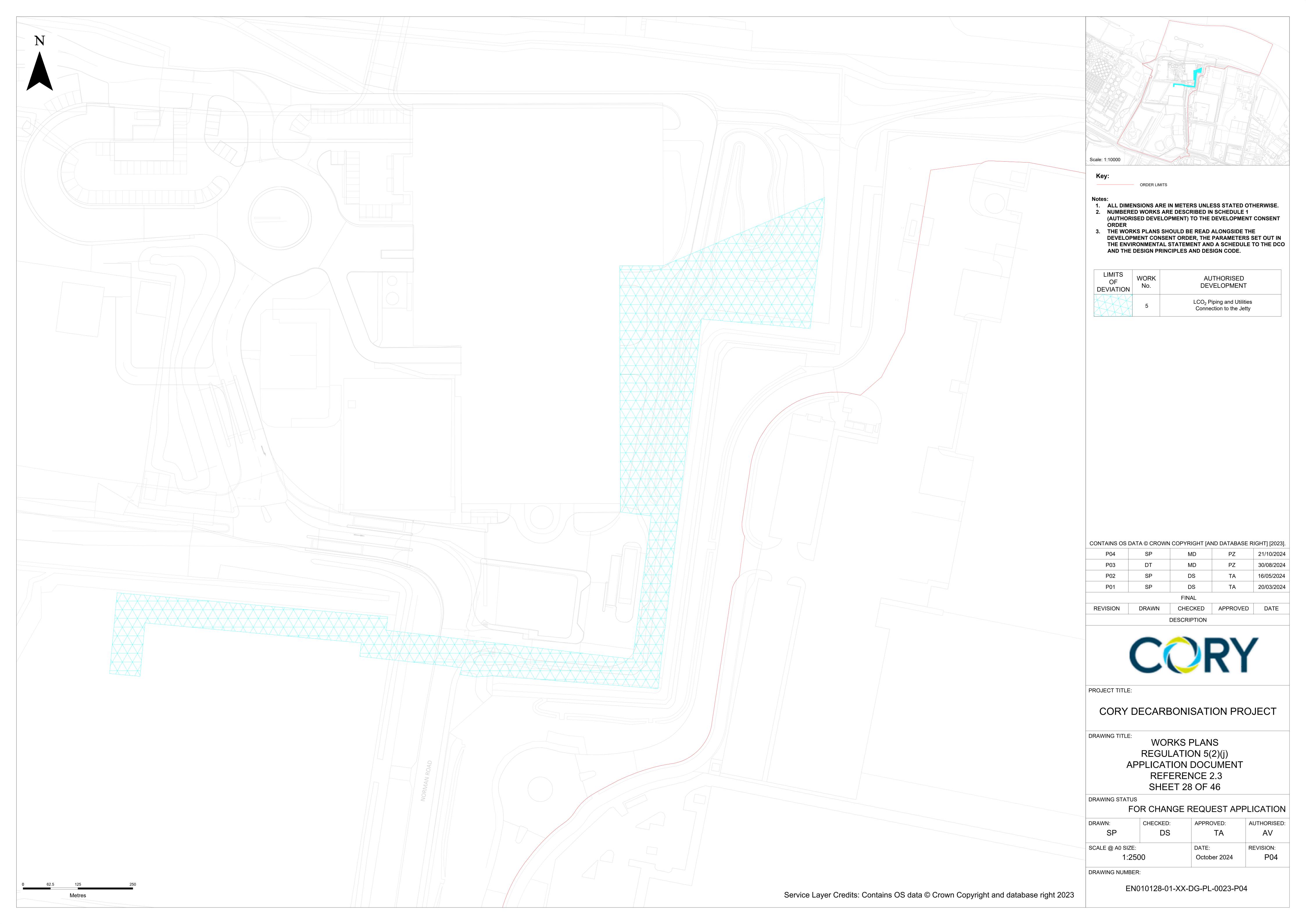
EOD CHANGE DECLIEST ADDITION

| | FOR CHANGE REQUEST APPLICATION | | | | | | |
|-----------------|--------------------------------|----------|--------------|-------------|--|--|--|
| | DRAWN: | CHECKED: | APPROVED: | AUTHORISED: | | | |
| | SP | MR | JP | AV | | | |
| | SCALE @ A0 SIZE: | | DATE: | REVISION: | | | |
|) | 1:160 | 00 | October 2024 | P04 | | | |
| DRAWING NUMBER: | | : | | | | | |

EN010128-01-XX-DG-PL-0022-P04











1. ALL DIMENSIONS ARE IN METERS UNLESS STATED OTHERWISE. 2. NUMBERED WORKS ARE DESCRIBED IN SCHEDULE 1

3. THE WORKS PLANS SHOULD BE READ ALONGSIDE THE DEVELOPMENT CONSENT ORDER, THE PARAMETERS SET OUT IN THE ENVIRONMENTAL STATEMENT AND A SCHEDULE TO THE DCO

| LIMITS OF DEVIATION | WORK No. | AUTHORISED DEVELOPMENT |
|---------------------------|-------------|--|
| | 6 | Temporary Construction Compounds |
| | 6A | Core Temporary Construction Compound |
| | 6B | Western Temporary Construction Compound |
| | 6C | Jetty Temporary Construction Compound |

| DEV/IOION | DEVIOLONI DE ANAMI OLIFOLIED ADDROVIED DATE | | | | | |
|---|---|----|----|------------|--|--|
| FINAL | | | | | | |
| P01 | SP | DS | TA | 20/03/2024 | | |
| P02 | SP | DS | TA | 16/05/2024 | | |
| P03 | DT | MD | PZ | 30/08/2024 | | |
| P04 | SP | MD | PZ | 21/10/2024 | | |
| CONTAINS OS DATA © CROWN COPYRIGHT [AND DATABASE RIGHT] [2023]. | | | | | | |


CORY DECARBONISATION PROJECT


REGULATION 5(2)(j)
APPLICATION DOCUMENT

| FOR CHANGE REQUEST APPLICATION | | | | | |
|--------------------------------|----------|-----------|-------------|--|--|
| AWN: | CHECKED: | APPROVED: | AUTHORISED: | | |
| SP | DS | TA | AV | | |
| ALE @ A0 SIZE: | | DATE: | REVISION: | | |

October 2024

EN010128-01-XX-DG-PL-0024-P04







- (AUTHORISED DEVELOPMENT) TO THE DEVELOPMENT CONSENT
- 3. THE WORKS PLANS SHOULD BE READ ALONGSIDE THE DEVELOPMENT CONSENT ORDER, THE PARAMETERS SET OUT IN THE ENVIRONMENTAL STATEMENT AND A SCHEDULE TO THE DCO

| LIMITS OF DEVIATION | WORK No. | AUTHORISED DEVELOPMENT | |
|---------------------------|-------------|--|--|
| | 6 | Temporary Construction Compounds | |
| | 6A | Core Temporary Construction Compound | |
| | 6B | Western Temporary Construction Compound | |
| | 6C | Jetty Temporary Construction Compound | |



CORY DECARBONISATION PROJECT

AUTHORISED:

REVISION:







ORDER LIMITS

- 1. ALL DIMENSIONS ARE IN METERS UNLESS STATED OTHERWISE. 2. NUMBERED WORKS ARE DESCRIBED IN SCHEDULE 1 (AUTHORISED DEVELOPMENT) TO THE DEVELOPMENT CONSENT
- 3. THE WORKS PLANS SHOULD BE READ ALONGSIDE THE DEVELOPMENT CONSENT ORDER, THE PARAMETERS SET OUT IN THE ENVIRONMENTAL STATEMENT AND A SCHEDULE TO THE DCO AND THE DESIGN PRINCIPLES AND DESIGN CODE.

| LIMITS OF DEVIATION | WORK No. | AUTHORISED DEVELOPMENT | |
|---------------------------|-------------|--|--|
| | 6 | Temporary Construction Compounds | |
| | 6A | Core Temporary Construction Compound | |
| | 6B | Western Temporary Construction Compound | |
| | 6C | Jetty Temporary Construction Compound | |

| CONTAINS OS DATA © CROWN COPYRIGHT [AND DATABASE RIGHT] [2023]. | | | | | | |
|---|-------|---------|----------|------------|--|--|
| P04 | SP | MD | PZ | 21/10/2024 | | |
| P03 | DT | MD | PZ | 30/08/2024 | | |
| P02 | SP | DS | TA | 16/05/2024 | | |
| P01 | SP | DS | TA | 20/03/2024 | | |
| FINAL | | | | | | |
| REVISION | DRAWN | CHECKED | APPROVED | DATE | | |



CORY DECARBONISATION PROJECT

WORKS PLANS REGULATION 5(2)(j)
APPLICATION DOCUMENT REFERENCE 2.3 SHEET 33 OF 46

DRAWING STATUS

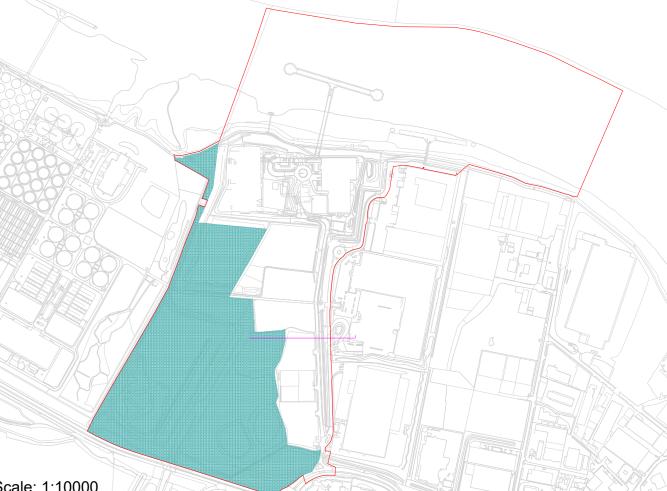
| FOR CHANGE REQUEST APPLICATION | | | | | | | |
|--------------------------------|----------|-----------|-------------|--|--|--|--|
| AWN: | CHECKED: | APPROVED: | AUTHORISED: | | | | |
| SP | DS | TA | AV | | | | |

SCALE @ A0 SIZE: REVISION: 1:2500 October 2024

DRAWING NUMBER:

EN010128-01-XX-DG-PL-0024-P04





BOUNDARIES OF AUTHORISED NAVIGATIONAL CHANNEL

1. ALL DIMENSIONS ARE IN METERS UNLESS STATED OTHERWISE. 2. NUMBERED WORKS ARE DESCRIBED IN SCHEDULE 1 (AUTHORISED DEVELOPMENT) TO THE DEVELOPMENT CONSENT

3. THE WORKS PLANS SHOULD BE READ ALONGSIDE THE DEVELOPMENT CONSENT ORDER, THE PARAMETERS SET OUT IN THE ENVIRONMENTAL STATEMENT AND A SCHEDULE TO THE DCO AND THE DESIGN PRINCIPLES AND DESIGN CODE.

| OF | WORK | AUTHORISED |
|-----------|------|-------------|
| DEVIATION | No. | DEVELOPMENT |
| | 7 | |

| CONTAINS OS | CONTAINS OS DATA © CROWN COPYRIGHT [AND DATABASE RIGHT] [2023]. | | | | |
|-------------|---|---------|----|------------|--|
| P04 | SP | MD | PZ | 21/10/2024 | |
| P03 | DT | MD | PZ | 30/08/2024 | |
| P02 | SP | SH | JW | 16/05/2024 | |
| P01 | SP | SH | JW | 20/03/2024 | |
| FINAL | | | | | |
| DEVICION | DDAMM | OUEOVED | | DATE | |

DESCRIPTION



CORY DECARBONISATION PROJECT


WORKS PLANS REGULATION 5(2)(j) APPLICATION DOCUMENT REFERENCE 2.3 SHEET 34 OF 46

| FOR CHANGE REQUEST APPLICATION | | | | | |
|--------------------------------|----------|-----------|-------------|--|--|
| AWN: | CHECKED: | APPROVED: | AUTHORISED: | | |
| SP | SH | JW | AV | | |

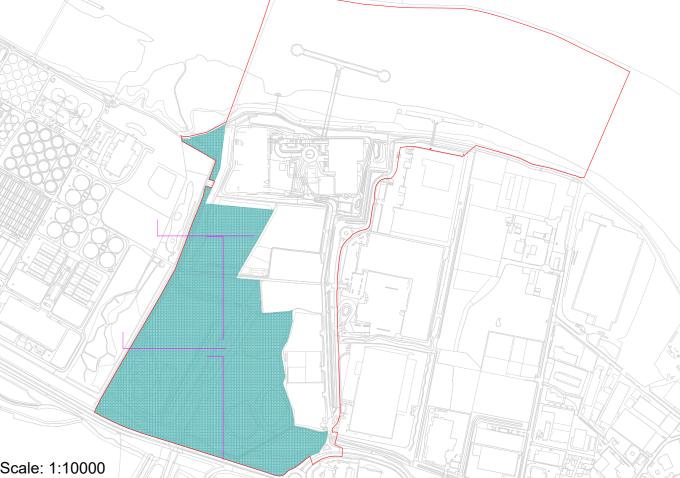
REVISION:

1:1600 October 2024

EN010128-01-XX-DG-PL-0025-P04







- 1. ALL DIMENSIONS ARE IN METERS UNLESS STATED OTHERWISE. 2. NUMBERED WORKS ARE DESCRIBED IN SCHEDULE 1 (AUTHORISED DEVELOPMENT) TO THE DEVELOPMENT CONSENT
- 3. THE WORKS PLANS SHOULD BE READ ALONGSIDE THE DEVELOPMENT CONSENT ORDER, THE PARAMETERS SET OUT IN THE ENVIRONMENTAL STATEMENT AND A SCHEDULE TO THE DCO AND THE DESIGN PRINCIPLES AND DESIGN CODE.

| OF | WORK | AUTHORISED |
|-----------|------|-------------|
| DEVIATION | No. | DEVELOPMENT |
| | 7 | |

CONTAINS OS DATA © CROWN COPYRIGHT [AND DATABASE RIGHT] [2023]




CORY DECARBONISATION PROJECT


WORKS PLANS REGULATION 5(2)(j) APPLICATION DOCUMENT REFERENCE 2.3 SHEET 36 OF 46

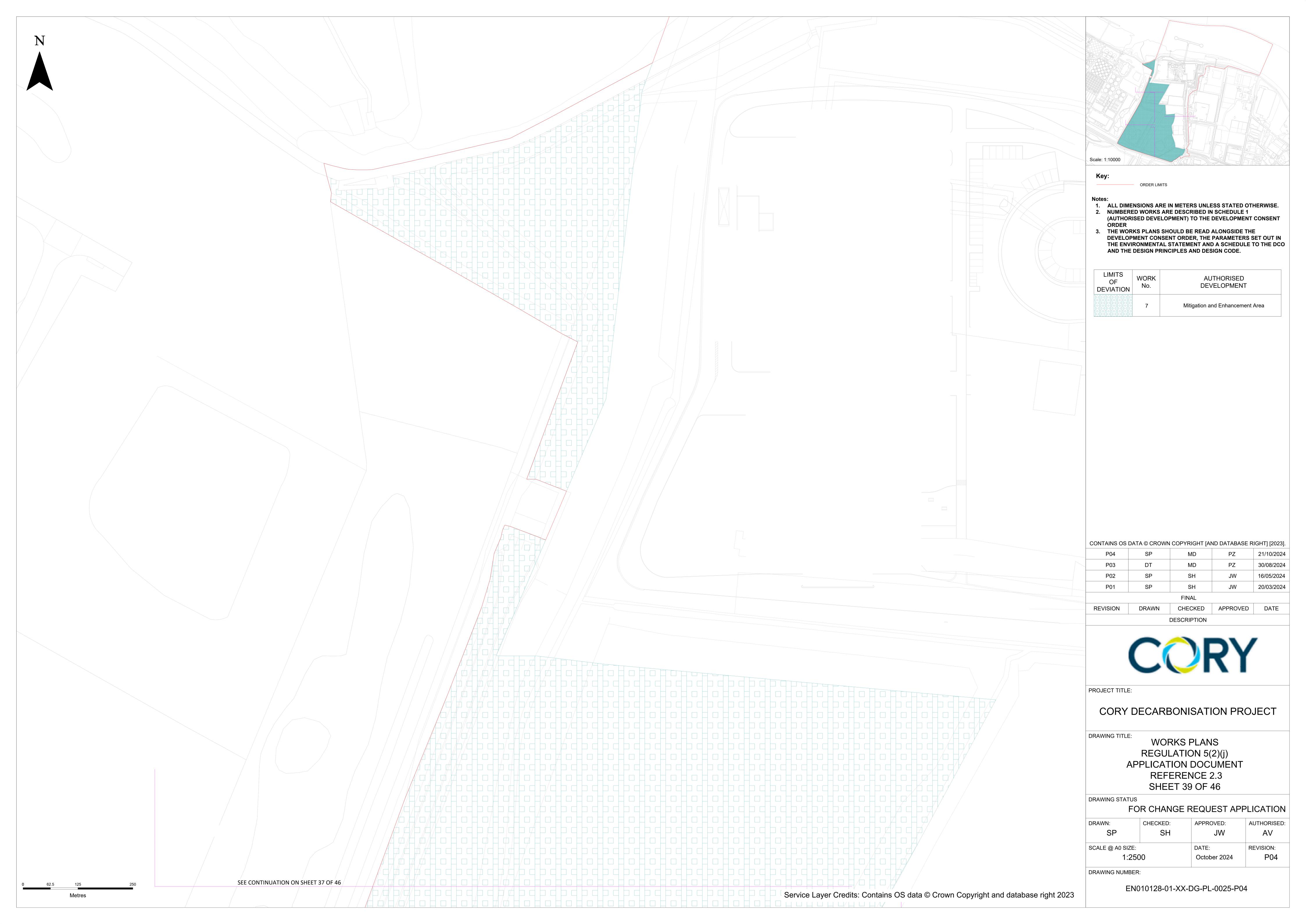
DRAWING STATUS

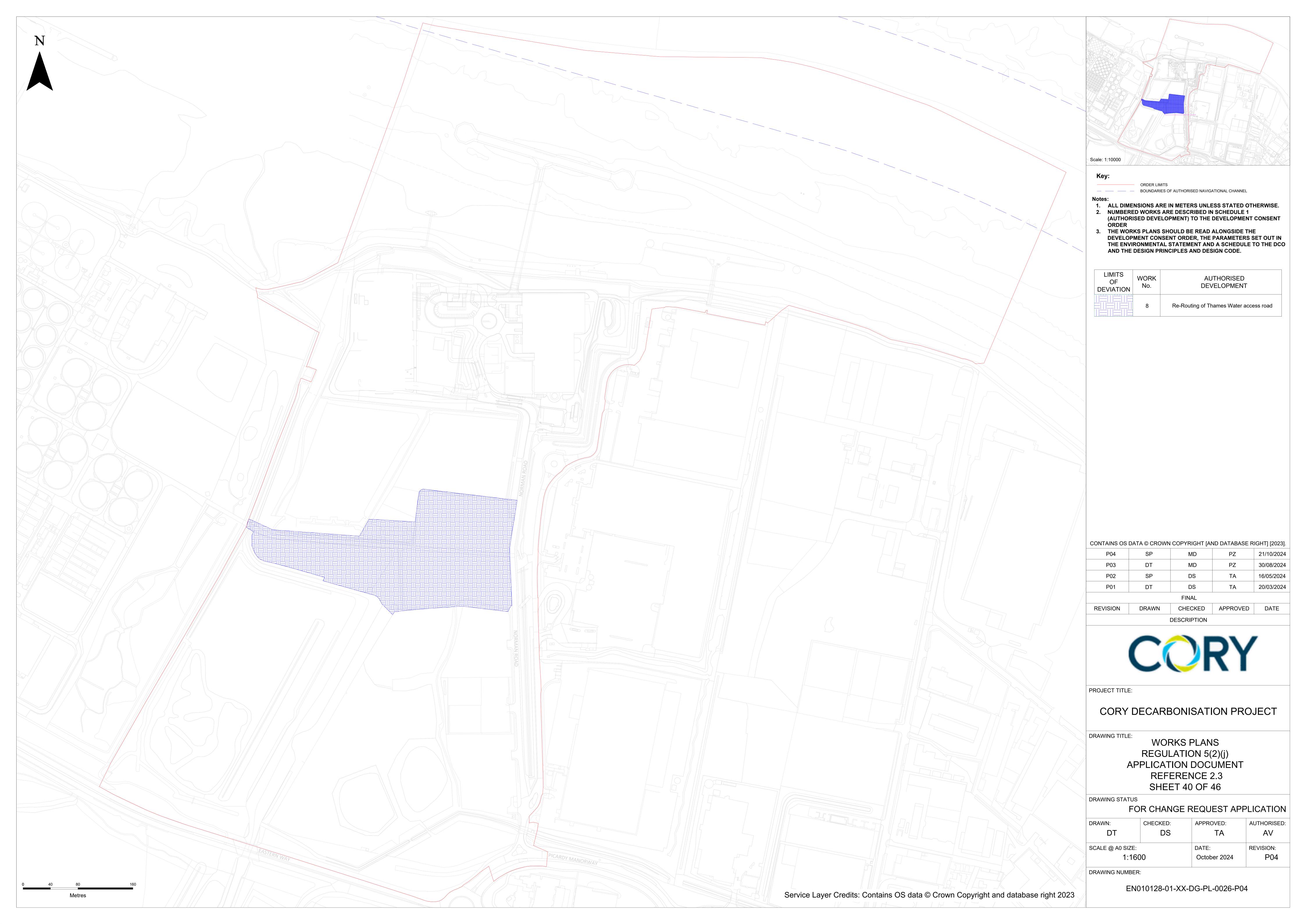
| FOR CHANGE REQUEST APPLICATION | | | | |
|--------------------------------|----------|-----------|-------------|--|
| AWN: | CHECKED: | APPROVED: | AUTHORISED: | |
| SP | SH | JW | AV | |
| ALE @ A0 SIZE: | I | DATE: | REVISION: | |

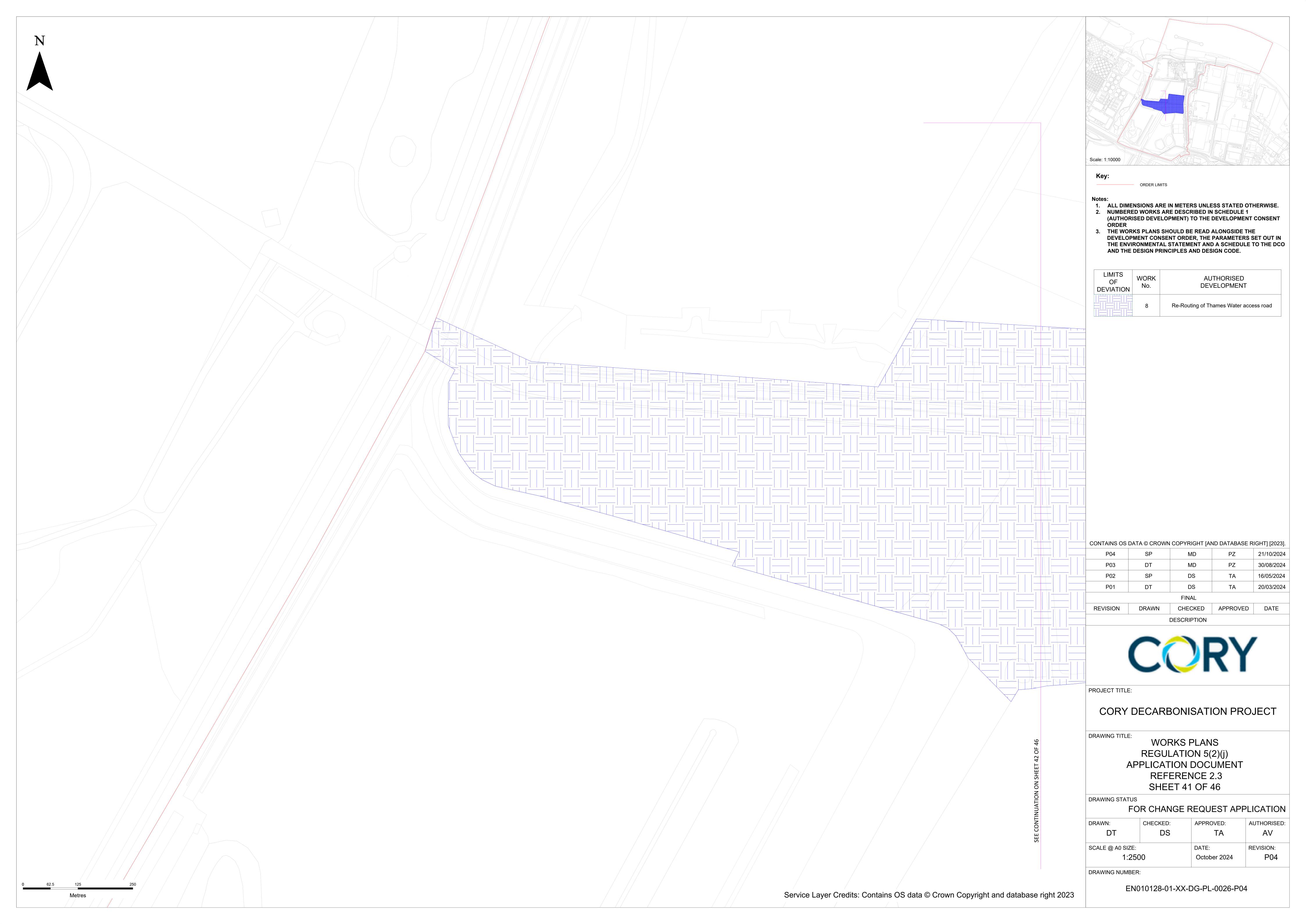
EN010128-01-XX-DG-PL-0025-P04

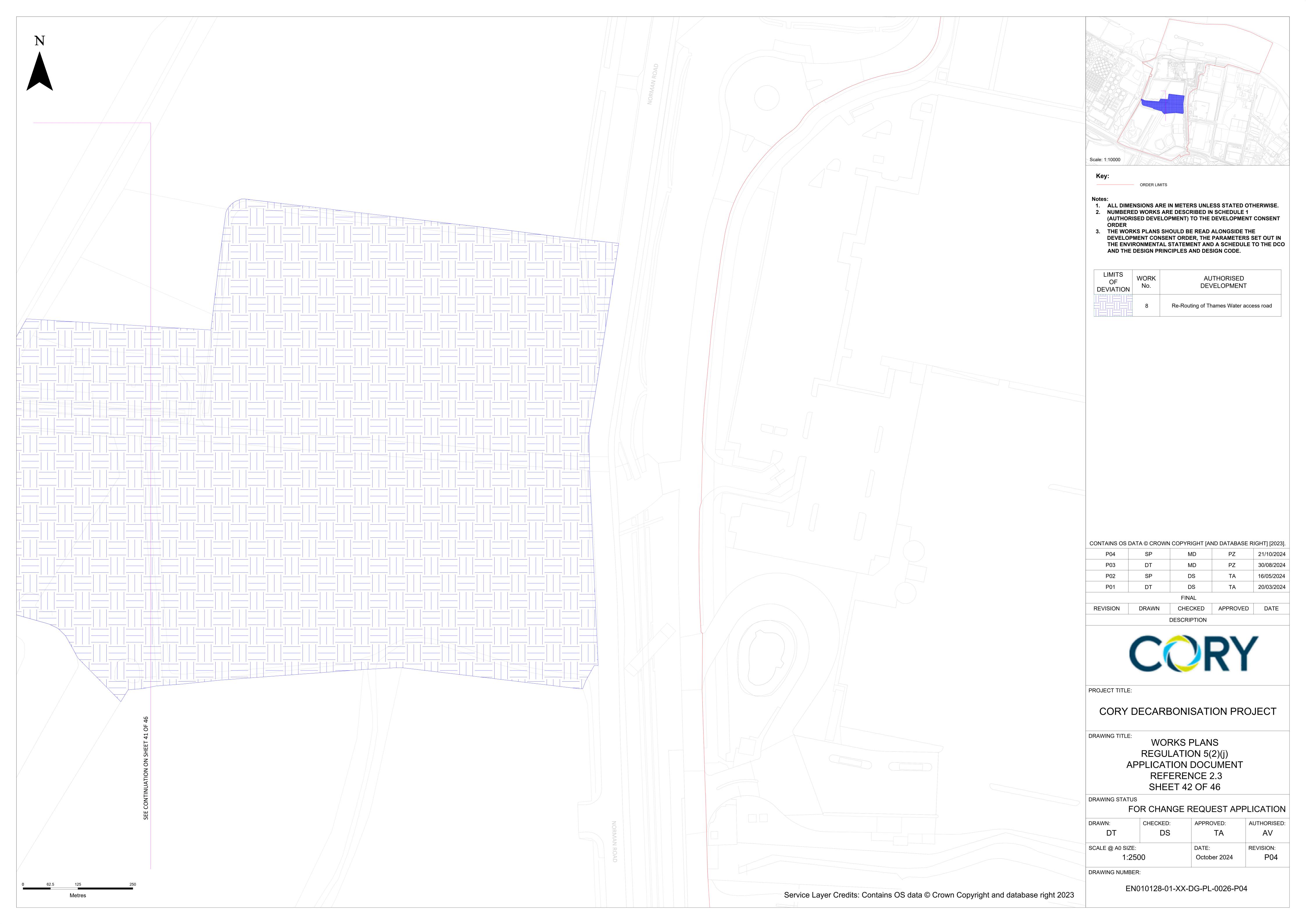




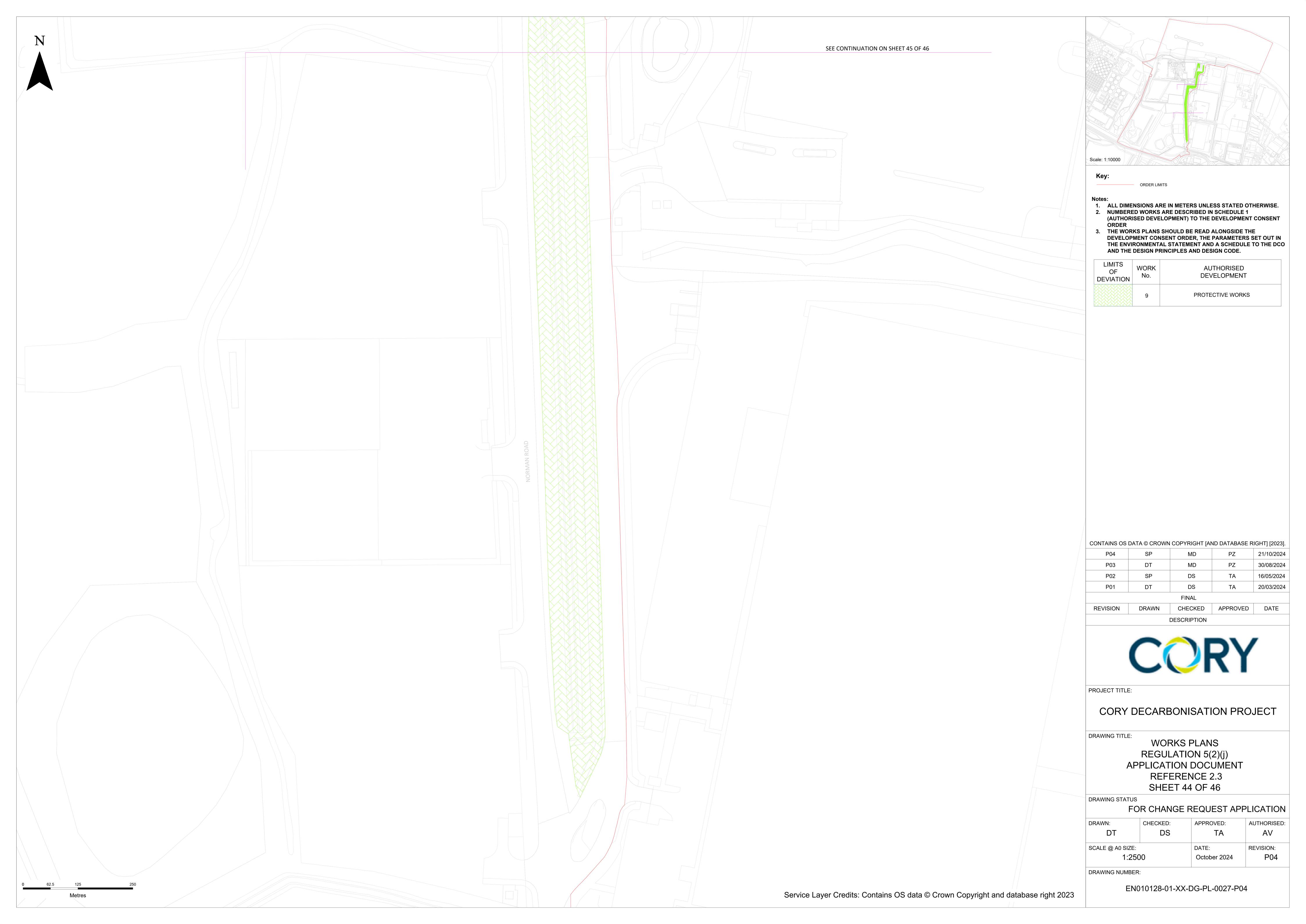


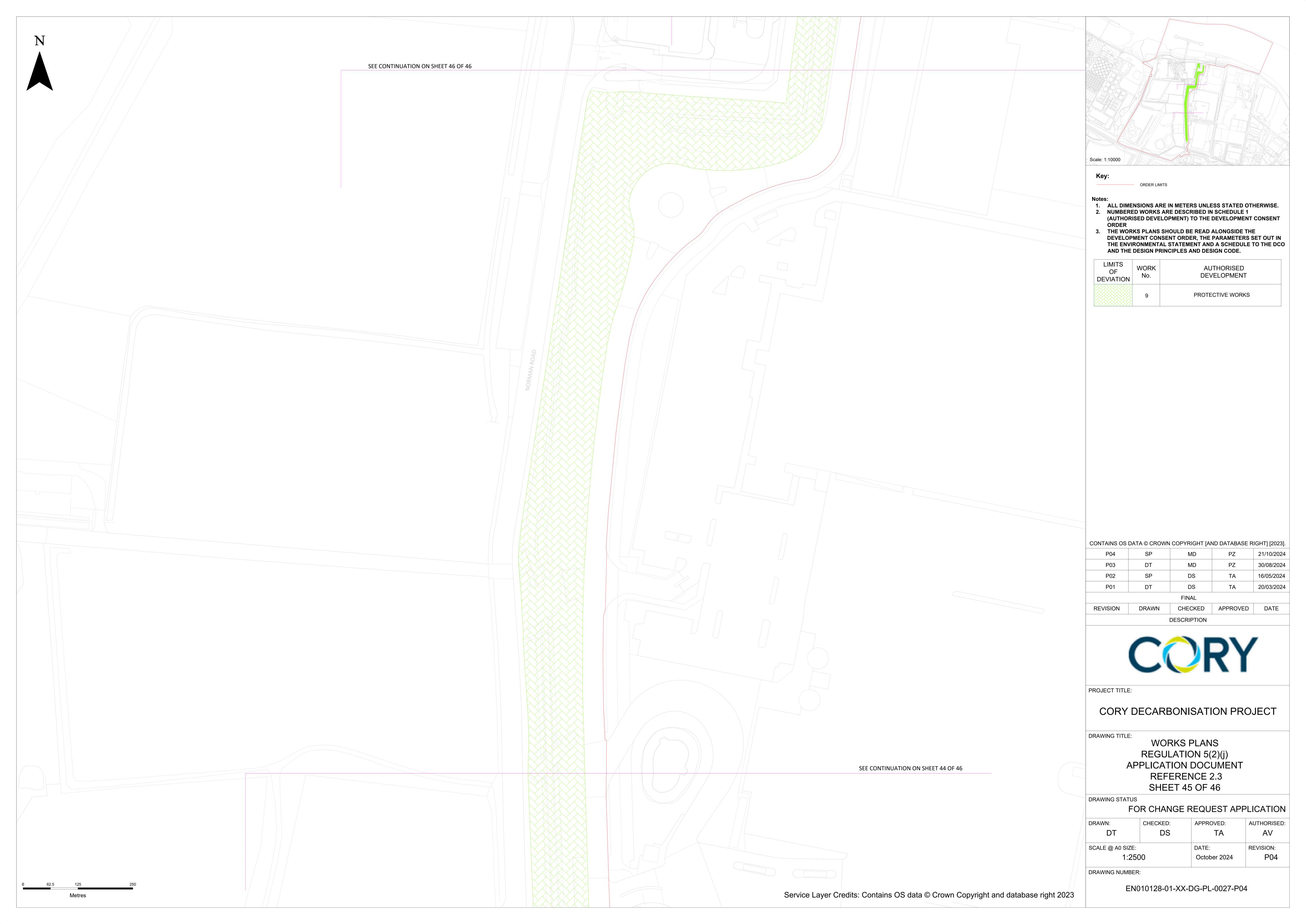


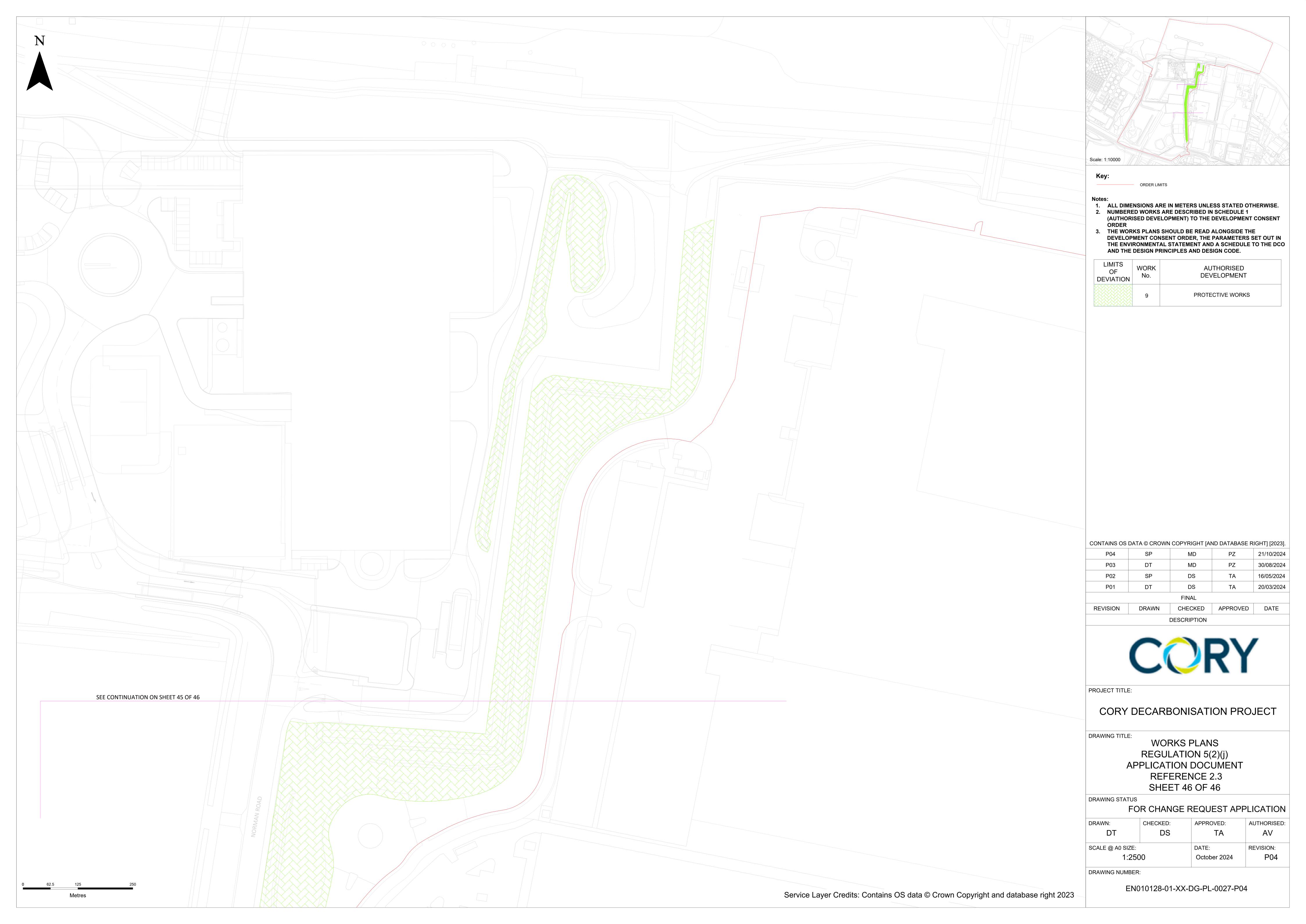














10 Dominion Street

CORY

Floor 5

Moorgate, London

EC2M 2EF

Contact Tel: 020 7417 5200

Email: enquiries@corygroup.co.uk

corygroup.co.uk